
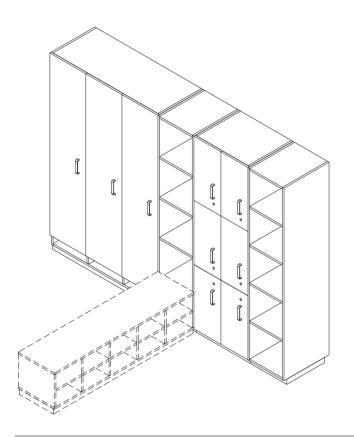
cat. no. 216.01

#### Personnel Airlocks



# HIGH CABINETS

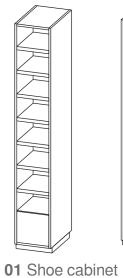




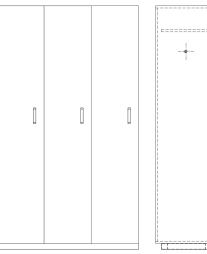
- Complete the range of facilities for personnel pass-throug
- The cabinet is used to store shoes, clothes, cleaning products.
- The cabinets are mounted on the basic section-steel, with a height of 50 mm. This section is coated with flooring or treated with thermosetting powder coating RAL 9016
- Cabinets are also offered in a version with extraction and it is possible to cover them to the ceiling.


## PRODUCT LIST CONTENTS:

- 01A Shoe cabinet
- 02A Boxes
- 03A Wardrobes
- 04A Cabinet with shelves
- 05A Combined cabinet
- 06A Pass-trough cabinet
- 07A Coat hanger rack cabinet
- 09A Clearing supplies cabinet






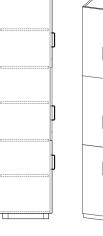






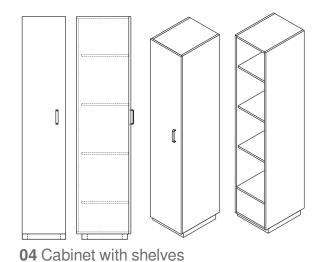


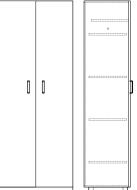


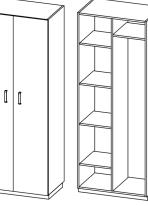




02 Boxes

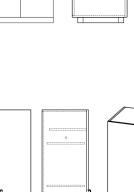


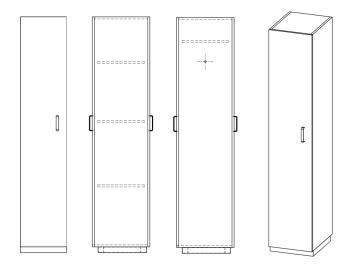


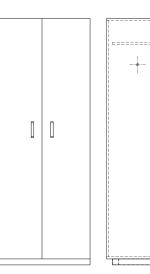


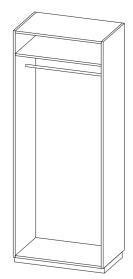
05 Combined cabinet





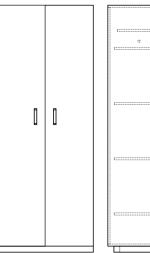






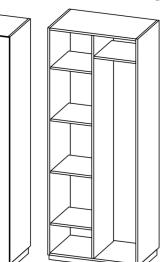
### 06 Pass-trough cabin

07 Coat hanger rack cabinet





[



09 Cleanig supplies cabinet

## **TECHNICAL DATA**

#### Group

High cabinets

Type designation		
value	width	depth
Shoe cabinets	330, 560 mm	400, 450, 500 mm
Boxes	300, 400, 600, 800, 900, 1200 mm	400, 450, 500 mm
Wardrobes	300, 400, 600, 800, 900, 1200 mm	400, 450, 500 mm
Cabinet with shelves	330, 400, 600, 800, 900 mm	400, 450, 500 mm
Combined cabinet	800, 900 mm	400, 450, 500 mm
Pass-trough cabin	300, 400, 600, 800, 900, 1200 mm	400, 450, 500 mm
Coat hanger rack cabinet	400, 600, 800, 1200 mm	400, 450, 500 mm
Cleanig supplies cabinet	300, 400, 700, 800 mm	400, 450, 500 mm

#### Typ - 01A Shoe cabinet

330 mm

560 mm

330 mm

560 mm

The height of the cabinet is always 2050 mm and is stated including the basic profile height of 50 mm.

The shelves for shoe cabinets are made of metal sheets, provided with powder paint RAL 9016.

Type - 02A Boxes	
300 mm	
400 mm	
600 mm	
800 mm	
900 mm	
1200 mm	
300 mm	
400 mm	
600 mm	
800 mm	
900 mm	
1200 mm	
The height of the cabinet is always 2050 mm and is stated including the basic profile height of 50 mm.	

Type - 03A Wardrobe	
300 mm	
400 mm	
600 mm	
800 mm	
900 mm	
1200 mm	
The indicated height of the cabinet includes the basic profile with a height of 50 mm.	

Type - 04A Cabinet with shelves	
30 mm	
00 mm	
The indicated height of the cabinet includes the basic profile with a height of 50 mm.	

Type - 05A Combined cabinet		
800 mm		
900 mm		
800 mm		
900 mm		
* EPH and EPU cabinets are divided into two parts. In the left part there are four shelves, in the right part one shelf and a clothes rail The indicated height of the cabinet includes the basic profile with a height of 50 mm.		

Type - 06A Pass-trough cabin	
300 mm	
400 mm	
600 mm	
800 mm	
900 mm	
1200 mm	
300 mm	
400 mm	
600 mm	
800 mm	
900 mm	
1200 mm	
The indicated height of the cabinet includes the basic profile with a height of 50 mm.	

Type - 09A Cleanig supplies cabinet		
300 mm		
400 mm		
700 mm		
800 mm		
The indicated height of the cabinet includes the basic profile with a height of 50 mm.		

Colour finish		
value		
White colour *	Standard, Standard plus	
Stainless steel AISI304, finished SB	Premium 304	
corpus white / door grey **	Standard	
corpus white / door delf blue **	Standard	
corpus white / door lime green **	Standard	
corpus grey / door grey **	Standard	
corpus grey /door delf blue **	Standard	
corpus grey /door lime green **	Standard	
corpus white / door chalk **	Standard plus	
corpus white / door grey **	Standard plus	
corpus white / door crystal blue **	Standard plus	
corpus white /door light grey **	Standard plus	
corpus grey /door chalk **	Standard plus	
corpus grey /door grey **	Standard plus	
corpus white / door crystal blue **	Standard plus	
corpus white /door light grey **	Standard plus	
Atypical - optional colour finish	Standard, Standard plus	
* Designation design complete white D001 (applies only to the combination	an of laminate hady (laminate fronte D., DI 001)	

\* Basic color design complete white -B001 (applies only to the combination of laminate body / laminate fronts B + BL001) \*\* basic choice of color two combinations for the body and for the forehead

\*\*\* possibility of two color combinations for body and for fronts (choice of above-standard colors for extra charge according to cat.no.212.02)

Exhausting		
value	Intended for	
corpus without modification	P	
modification of the body for air extraction	P/M	
* To ensure airflow, the gap under the door must be min. 60 mm, gap 60 mm in the cabinet ceiling. Offset of shelves from the front and back 30 mm		
Atypical execution		
Typical execution		
Atypical execution		
Typical execution 0 - clear choice from the options		

Atypical execution Q - Atypical design, which can not be clearly identified by means of code

# MORE INFORMATION, PHOTOS

